

HPE2-T35^{Q&As}

Using HPE OneView

Pass HP HPE2-T35 Exam with 100% Guarantee

Free Download Real Questions & Answers PDF and VCE file from:

https://www.pass2lead.com/hpe2-t35.html

100% Passing Guarantee 100% Money Back Assurance

Following Questions and Answers are all new published by HP Official Exam Center

- Instant Download After Purchase
- 100% Money Back Guarantee
- 365 Days Free Update
- 800,000+ Satisfied Customers





QUESTION 1

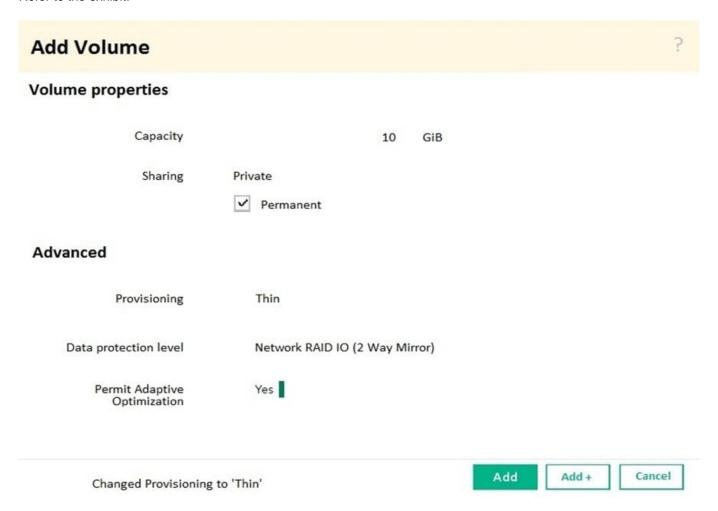
What is required for a user to authenticate to an HPE OneView appliance configured for two-factor authentication?

- A. One-time Passwords
- B. Smartcard
- C. SMS
- D. Self-signed certificate

Correct Answer: B

QUESTION 2

Refer to the exhibit.



A server administrator is creating a new SAN-attached volume as a part of a server profile definition. What will happen to the volume when the server administrator detects the profile two weeks later?



https://www.pass2lead.com/hpe2-t35.html

2024 Latest pass2lead HPE2-T35 PDF and VCE dumps Download

- A. The volume will be kept in both HPE OneView and the StoreVirtual array, the presentation to the server will be kept at the array.
- B. The volume will be deleted from HPE OneView and kept at the StoreVirtual array.
- C. The volume will be kept in both HPE OneView and the StoreVirtual array, the presentation to the server will be removed from the array.
- D. The volume will be deleted from both HPE OneView and the StoreVirtual array.

Correct Answer: B

QUESTION 3

An administrator is creating a volume template in HPE OneView to manage storage volumes on an HPE 3PAR StoreServ storage system. In addition to the storage pool and capacity, which parameters in the template must the administrator specify? (Choose two.)

- A. provisioning type
- B. drive type
- C. sharing mode
- D. deduplication method
- E. storage type

Correct Answer: AC

QUESTION 4

Which license is required to remotely access the DL server console and event logs?

- A. HPE OneView Advanced
- B. Insight Remote Support
- C. iLO Amplifier Pack
- D. Global Dashboard

Correct Answer: C

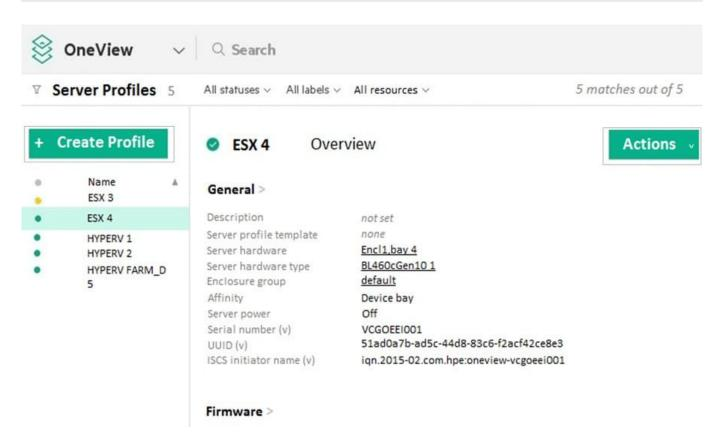
QUESTION 5

A server administrator needs to expand a VMware vSphere farm and use an already existing server profile as a baseline. Click the area where new server profile templates can be created from a selected server profile.

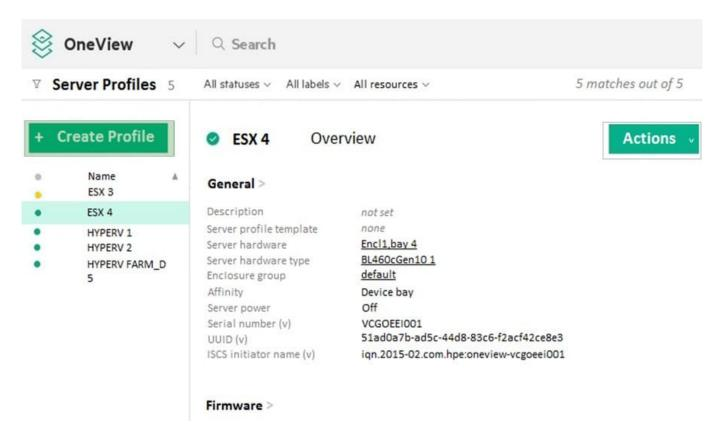
Hot Area:

https://www.pass2lead.com/hpe2-t35.html

2024 Latest pass2lead HPE2-T35 PDF and VCE dumps Download



Correct Answer:





https://www.pass2lead.com/hpe2-t35.html 2024 Latest pass2lead HPE2-T35 PDF and VCE dumps Download

HPE2-T35 Study Guide HPE2-T35 Exam Questions

HPE2-T35 Braindumps